

# LOCKOUT / TAGOUT

SYSTEMS CATALOGUE 2019

Essential Products for Lockout/Tagout systems in the workplace, over 1,500 safety product lines inside









# **ALSO FEATURING**









PESD'S (PERMANENT ELECTRICAL SAFETY DEVICES)



RFE, Unit 19 Oak Road Business Park, Western Industrial Estate, Dublin 12. Telephone: 01 4659010 Email: sales@rfe.ie www.rfe.ie

# INTRODUCTION

# CONTENTS

Product/Service	
Lockout Hasps	3
Safety Padlocks Steel/Plastic	4
Safety Padlocks-Zenex/Other	5
Lockout Labels and Signs	6
Lockout Tags and Tag Stations	7-8
Personalised ID Tags	9
Pneumatic Lockout	10
Live Electrical Safety Substation Safety	11
Electric and Hybrid Intervention Kit	11
Arc Flash Clothing	12
Fuse Lockout	13
Plug and Controls Lockout	14
Valve Lockout	15-16
Circuit Breaker Lockout	17-19
Circuit Breaker Lockout Kits	20
Industrial Lockout Kits	21
Group Lockout	22
Permit To Work	23
Lockout Stations	24-25
Electrical Safety Labels	26-28
Housekeeping Posters	29
Electrical LOTO Safety Posters	30
General Safety Posters	31
Electrical Hazard Signs	32-33
Custom Products	34
X-Guard	35
Safety Interlock System	36-37
Monitoring/Safety Devices for Conveyor Systems	38-39
PESD's (Permanent Electrical	40-43

A General Guide to Energy Isolation and 'LOTO' is now available.

To request your copy please make contact with us.

Thank you

#### Introduction

Many industrial accidents are caused by the unexpected energisation or start up of machines/equipment or by the uncontrolled release of energy. These accidents can be prevented by proper Lockout/Tagout procedures.

Current regulations 'Provision and Use of Work Equipment 1998, Section 19 Energy', and the 'Electricity at Work Regulations 1989, Regulation 13' are designed to prevent needless deaths and serious injuries to service and maintenance personnel by controlling unauthorised or accidental use of energy.

To perform service and maintenance work on industrial equipment safely, you must understand the importance of energy control and the current regulations. You must also know how to apply energy isolation and Lockout/Tagout.

#### What Is Lockout/Tagout?

A Lockout is a method of keeping equipment from being set in motion and endangering workers:

- ◆ A disconnect switch, circuit breaker, valve or other energy isolation mechanism is put in the safe or off position.
- ◆ A safety device is placed over the energy-isolating mechanism to hold it in the safe position. This is where Lockout/Tagout products are essential.
- ◆ A padlock is attached so that the equipment can not be energised.

In a Tagout, the energy-isolation device is placed in the safe position and a written warning is attached to it. All lockout and tagout materials are supplied by the employer. Each device must be:

- Durable to withstand wear.
- Substantial, so it will not come off easily.
- Capable of identifying the person who applied it.

Many companies issue each worker authorised to apply Lockout/Tagout with their own personal padlock imprinted with his/her name.

### When Should You Lockout/Tagout?

Lockout/Tagout is necessary whenever you are performing service or maintenance in proximity to a machine where you could be injured by:

- Unexpected start up of the equipment.
- Release of stored energy.

Two situations which are most likely to need Lockout/Tagout:

- When you must remove or bypass a guard or other safety device.
- When you must place any part of your body where you could be caught by moving machinery.

Some jobs for which Lockout/Tagout should be used are:

- Repairing electrical circuits.
- Cleaning or oiling machinery with moving parts.
- Clearing jammed mechanisms.

Legislation requires each employer to use Lockout/Tagout equipment. It's your responsibility to follow whichever system has been chosen for your workplace.

#### Applying Lockout/Tagout (see page 2)

Energy isolation and Lockout/Tagout are to be applied only by trained employees authorised to perform service or maintenance. Before Lockout/ Tagout is applied, all employees who work in the affected area must be notified. Legislation requires that control of hazardous energy be done according to a step-by-step procedure:

- 1) Preparation For Shutdown
- 2) Equipment Shutdown
- 3) Equipment Isolation
- 4) Application of Lockout Devices
- 5) Control of Stored Energy
- 6) Equipment Isolation Verification
- 7) Performing The Work

Safety Devices)

# APPLYING LOCKOUT/TAGOUT

#### Applying Lockout/Tagout

Energy isolation and Lockout/Tagout are to be applied only by trained employees authorised to perform service or maintenance. Before Lockout/Tagout is applied, all employees who work in the affected area must be notified. Legislation requires that control of hazardous energy be done according to a step-by-step procedure.

#### 1) Preparation For Shutdown

Before you turn off any equipment in order to lock/tag it out, you must know:

- The types and amounts of energy that power it.
- The hazards of that energy.
- ◆ How the energy can be controlled

#### 2) Equipment Shutdown

Shut the system down by using the operating controls. Follow whatever procedure is applicable for the equipment so that you don't endanger anyone else during shutdown.

#### 3) Equipment Isolation

- Install all energy-isolating devices so that the equipment is isolated from its energy source.
- Be sure to isolate all energy sources and secondary power supplies as well as the main one.
- Never remove a fuse instead of disconnecting the energy or power.

#### 4) Application Of Lockout Devices

- All energy isolating devices are to be locked and tagged according to your company Lockout/Tagout procedures.
- Only the standardised devices supplied by your employer should be used for Lockout/Tagout and they should not be used for anything else.
- Use a Lockout device if your padlock cannot be placed directly on the energy control.
- When a Lockout device is used, every employee can lock out a single energy-isolating device.
- For large jobs, a Lockout Box can be used to maintain control over a large number of padlocks and keys.
- If tags are used together with a padlock, ensure they are securely fastened to the padlock.
- ◆ Fill tags out completely and correctly.

#### 5) Control Of Stored Energy

Take any of the following steps that are necessary to guard against energy left in the equipment after it has been isolated from its energy sources.

- Inspect the system to make sure all parts have stopped moving.
- Relieve trapped pressure.
- ◆ Release the tension on springs, or block the movement of spring-driven parts.
- Block or brace parts that could fall because of gravity.
- Block parts in hydraulic and pneumatic systems that could move from loss of pressure.
- Bleed the lines and leave vent valves open.
- Drain process piping systems and close valves to prevent the flow of hazardous materials.
- If a line must be blocked where there is no valve, use a blank flange.
- Purge reactor tanks and process lines.
- Dissipate extreme cold or heat, or wear protective clothing.
- If stored energy can reaccumulate, monitor it to make sure it stays below hazardous levels.

#### 6) Equipment Isolation Verification

Take any of the following steps that fit your company's equipment and energy control program:

- Make sure all danger areas are cleared of personnel.
- Verify that the main disconnect switch or circuit breaker cannot be moved to the 'on' position.
- Use a voltmeter or other equipment to check the switch.
- Press all start buttons and other activating controls on the equipment itself to PROVE that it is isolated. (This procedure is
  vital. Many accidents happen due to isolating the wrong control switch and not testing prior to commencing work)
- Shut off all machine controls when the testing is finished.

#### 7) Performing The Work

Look ahead and avoid doing anything that could re-activate the equipment. Don't bypass the lockout when putting in new piping or wiring.

# Simple steps for Locking Out



Plan and prepare



Shut down equipment in a normal manner



Disconnect energy isolation devices



Application of Lockout/tagout devices



Render all stored and residual energy safe



Verify equipment isolation



Perform work safely

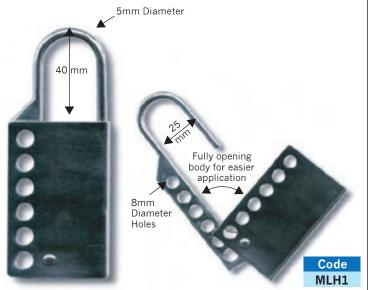


Reactivation by responsible person

# **LOCKOUT HASPS**


### **MLH1 Stainless Steel Lockout Hasp**

Manufactured from 316 stainless steel with a bright, durable nickel plated finish. Ideal for use in all industrial environments.



#### MLH7 Flexible Lockout Hasp

Manufactured from heavy duty flexible nylon with 80mm clearance. Can easily be manipulated into place. Ideal for difficult applications. Accepts padlocks with a shackle diameter up to 9mm.



### MLH10 Stainless Steel Lockout Hasp Thin

The MLH10 lockout hasp is manufactured with a small 3mm diameter hasp making it ideal for those 'small hole' applications.

- Accepts up to 6 padlocks
- ◆ 10mm dia padlock holes



### **MLH4 Aluminium Lockout Hasp**

Double scissor action lockout hasp manufactured from aluminium, with 25mm and 38mm diameter jaws. Overall length 149mm. Accepts padlocks with a shackle diameter up to 75mm



### **MLH5 Safety Lockout Hasp**

Manufactured from steel with a red plastic coated body. Scissor action with 25mm diameter jaw size. Accepts padlocks with a shackle diameter up to 10mm.



### **MLH6 Safety Lockout Hasp**

Manufactured from steel with a red plastic coated body. Scissor action with 38mm diameter jaw size. Accepts padlocks with a shackle diameter up to 10mm.



# SAFETY PADLOCKS - STEEL / PLASTIC SHACKLE



# Nylon Body Safety Padlocks Supplied With Steel Shackles or Non-Conductive Plastic Shackles

These nylon body safety padlocks with steel or non-conductive plastic shackles are a cost effective solution to meet your lockout requirements.



2 keys to each lock

- ◆ High security key cylinder
- ◆ 2 keys to each lock
- ◆ Bodies and keys stamped with key number as standard
- 9 different colour options available for clear identification
- ◆ Available keyed to differ and keyed alike
- Standard safety/owner labelling on both sides included
- ◆ Can be engraved if required
- Other keying systems available upon request
- Durable and lightweight with non-conductive lock bodies
- 38mm wide x 44mm bodies, vertical shackle clearance 38mm, shackle diameter 6.4mm



SAFETY PADLOCKS KEYED DIFFERENTLY

Description	Steel Shackle Code	Plastic Shackle Code
RED Safety padlock keyed differently	TT38RED	NC38RED
YELLOW Safety padlock keyed differently	TT38YLW	NC38YLW
PURPLE Safety padlock keyed differently	TT38PRP	NC38PRP
WHITE Safety padlock keyed differently	TT38WHT	NC38WHT
GREEN Safety padlock keyed differently	TT38GRN	NC38GRN
BLUE Safety padlock keyed differently	TT38BLU	NC38BLU
TEAL Safety padlock keyed differently	TT38TEA	NC38TEA
ORANGE Safety padlock keyed differently	TT380RJ	NC38ORJ
BLACK Safety padlock keyed differently	TT38BLK	NC38BLK

# SAFETY PADLOCKS KEYED ALIKE

Description	Steel Shackle Code	Plastic Shackle Code
RED Safety padlock keyed alike to KA30003	TT38REDK	NC38REDK
YELLOW Safety padlock keyed alike to KA30005	TT38YLWK	NC38YLWK
PURPLE Safety padlock keyed alike to KA30002	TT38PRPK	NC38PRPK
WHITE Safety padlock keyed alike to KA30009	TT38WHTK	NC38WHTK
GREEN Safety padlock keyed alike to KA30001	TT38GRNK	NC38GRNK
BLUE Safety padlock keyed alike to KA30007	TT38BLUK	NC38BLUK
TEAL Safety padlock keyed alike to KA30004	TT38TEAK	NC38TEAK
ORANGE Safety padlock keyed alike to KA30006	TT380RJK	NC38ORJK
BLACK Safety padlock keyed alike to KA30008	TT38BLKK	NC38BLKK

Both steel and plastic shackle padlocks are supplied Keyed to Differ or Keyed Alike as standard.
Other keying

Other keying options can be made upon request.

# Explanation of Keyed to Differ All locks have a different key

Explanation of Keyed Alike
One key fits a series of locks



# ZENEX AND OTHER PADLOCKS

# Zenex **Padlocks**

# These Zenex lockout padlocks are ideal for lockout applications.

- Durable, lightweight with non-conductive Zenex lock bodies.
- High security 6 pin cylinder lock, up to 100,000 different locking mechanisms.
- 1 key to each lock.
- Key retaining ensures that padlocks are not left unlocked.
- 8 different colour options available for clear identification.
- Available keyed to differ, or keyed alike in 8 colour coded suites.
- Standard 'Do Not Remove' label and write on property labels included.
- Can be engraved if required.
- 38mm wide x 44mm bodies, vertical shackle clearance 38mm, shackle diameter 6.4mm.
- Lock and key number records for this range can be maintained by RFE Safety upon request.



- Available with 2 standard keying options, keyed to differ or keyed alike.
- Other keying options can be made upon request (eg. Master & Differ).

### Zenex PADLOCKS KEYED DIFFERENTLY

Code	Description
R410GRN	Zenex padlock GREEN, keyed differently
R410PRP	Zenex padlock PURPLE, keyed differently
R410RED	Zenex padlock RED, keyed differently
R410TEA	Zenex padlock TEAL, keyed differently
R410YLW	Zenex padlock YELLOW, keyed differently
R4100RJ	Zenex padlock ORANGE, keyed differently
R410BLU	Zenex padlock BLUE, keyed differently
R410BLK	Zenex padlock BLACK, keyed differently



Explanation of padlocks keyed differently

### Zenex PADLOCKS KEYED ALIKE

Code	Description
R410GRNK	Zenex padlock GREEN, suite 3XX1412
R410PRPK	Zenex padlock PURPLE, suite 3XX1353
R410REDK	Zenex padlock RED, suite 3XX2155
R410TEAK	Zenex padlock TEAL, suite 5XX1723
R410YLWK	Zenex padlock YELLOW, suite 3XX5998
R4100RJK	Zenex padlock ORANGE, suite 4XX4246
R410BLUK	Zenex padlock BLUE, suite 3XX6795
R410BLKK	Zenex padlock BLACK, suite 3XX8094



**Explanation of padlocks** keyed alike

#### **Small Brass Padlocks**



- ◆ S25D available with 600 individual key combinations
- Rustproof brass body
- Lock and key number recording as standard
- Ideal for applications where applying a lock has restricted space

Code	Description
<b>S20K</b>	
<b>S25D</b>	Keyed to differ (brass shackle)
<b>S25K</b>	Keyed alike (brass shackle)

#### **Brass Combination Padlocks**

The RFE re-settable combination padlocks are ideal for a wide range of applications, with a 4 digit combination giving an impressive 10,000 different possible combinations.

Combinations are factory set at 0000 and are easily changed to



Code	Description
BCT2035	21mm body, 22mm
	clearance and 3mm
	diameter shackle
BCT1040	40mm body, 26mm
	clearance and 5mm
	diameter shackle

#### Stainless Steel Padlocks

This marine grade padlock is fully manufactured from stainless steel and is designed to be used in very harsh/ aggressive environments.

- Stainless steel body/shackle.
- 5 pin high security cylinder mechanism.
- Supplied with random locking mechanisms. ◆ Double ball bearing
- deadlock. Key retaining when shackle is open.
- ◆ 40mm body, vertical shackle clearance 51mm, shackle diameter 7mm.
- Lock and key number records are not maintained by RFE Safety for this range.



Code Description R2340 Stainless steel padlock

# **LOCKOUT LABELS AND SIGNS**

### **Large 450mm x 600mm Lockout Wall Signs**



S/A Vinvl **REK4YS** 1mm PVC **REK4YR** 

These large safety lockout wall signs can be supplied in either self adhesive vinvl or 1mm PVC and act as a constant reminder to lockout before commencing work.



#### Description

Lockout Sign Self Adhesive Vinyl Lockout Sign 1mm PVC



S/A Vinvl RMK1YS 1mm PVC RMK1YR



S/A Vinyl 1mm PVC RPK11YS RPK11YR



S/A Vinyl 1mm PVC RPK12YS RPK12YS



S/A Vinyl 1mm PVC RPK13YS RPK13YR



RMK8YS RMK8YR



RMK5YS RMK5YR



RMK2YS RMK2YR



RLTT38BS **RLTT38BR** 



Safety first! Lock it out

RMK3YS

RMK3YR

**Danger** 

Lock out devices to be removed by authorised

RPWK7YS

RPWK7YR

Lock out equipment is available from

**REK9YS** 

R3K9YR

Do not start this

equipment when

locked out

RPK6YS

RPK6YR

### Safety Lockout Labels 55mm x 75mm

This range of labels is ideal for use on electrical equipment where a safety message needs to be conveyed.

Manufactured from self adhesive vinyl to withstand temperatures from -40°C to 100°C. Sold in packs of 10.





RMK9ES



RMK7ES



RMK3ES



Do not use!

RMK10ES



Lock out here before working on this equipment

RMK4ES



working on machinery

RMK8ES



RWK7ES





RMK2ES



Lockout electrical switches before working on equipment

RMK6ES



Remove all doubt Lock it out!

RMK5ES



RLTT36

Description

Pack of 10 Lockout Labels

# **Magnetic Signs**

Magnetic signs, 200mm x 100mm are ideal for quick and easy attachment next to lockout points giving a clear caution message that equipment has been locked out.



Description

Magnetic Caution Sign



## Main Switch Labels 210mm x 150mm self

adhesive. Ideal for clear identification of main switches

Code **Description** RMS1 Single Label



# **Hanging Lockout** Signs

Use our nylon ties to hang these signs from machinery during lockout procedures.

Manufactured from 1mm PVC.



200x150 RT20B



200x150 RT23B



RT24Z





150X225

RT25Z



Caution Maintenance

in progress 450X600 RTS02AR

Description

150x225mm Hanging Sign 1mm PVC 200x150mm Hanging Sign 1mm PVC 450x600mm Hanging Sign 5mm Foamex

# **LOCKOUT TAGS AND TAG STATIONS**

### **Reusable Safety Lockout Tags**

These highly visible safety tags aid the safe running and maintenance of site machinery. Each tag is manufactured from high impact styrene ensuring it will withstand a multitude of weather and factory conditions. Wire ties included.

#### Description

110 x 50mm Tags (pack of 10) 200 x 100mm Tag (single)

Select an item code for the size (mm) and tag design you are ordering















Size 110x50 200x100

RPT29AR RPT29BR

RPT22AR RPT22BR

RPT23AR RPT23BR

RPT24AR RPT24BR

RPT28AR RPT28BR

RWT56A RWT56B













Size 110x50 200x100

RWT28AR RWT26AR RPT32AR RWT28BR RWT26BR RPT32BR RPT39BR

RPT39AR

RLT11 RPT11BR

Caution

This

RLT08 RLT08BR

















Size 110x50 200x100

RPT16AR RPT16BR RPT26BR RWT55BR RPT45BR

RPT26AR RWT55AR

RPT45AR

RPT34AR RPT34BR

RPT33AR RPT33BR



















Size 110x50 200x100

RPT53AR

RLT02 RLT02BR

RLT03 RLT03BR

RLT04 RLT04BR

RLT05 RLT05BR

RLT06 RLT06BR



**Defective** 





RWT41A

RWT41B



RWT40A

RWT40B



RLT09

RLT09BR



RLT10BR



RLT07 RLT07BR

# Reusable Styrene Tags

Manufactured from high impact styrene each tag measures 145mm x 80mm and is ideal for frequent use with water based marker pens. Supplied in packs of 10.

This size of tag is also suitable for use with our range of lockout stations and centers.



Code LSE10T

Description Pack of 10 tags with ties

# Large Tag Station

Our largest Tag Station, highly visible, combining acrylic pockets and hooks to enable a wider range of tag sizes to be contained.

Supplied without tags or choose a selection of tags from this page and add them to your order.



Tags not included

Code	Description
LSE316	Large tag station (without tags)

200x100

Size 110x50

# **LOCKOUT TAGS AND TAG STATIONS**



#### Two Part Isolation Tag

Our 2 part isolation tag is ideal for more complex isolations where traceability is important.

After parts 1 and 2 are filled in, part 1 is attached to the isolation point. Part 2 is detached and returned back to the responsible person as confirmation of isolation. Both parts of the tag have areas for tag and permit numbers which can be entered onto the permit to work, again to aid traceability.

Once the job is complete, both parts can be filed with the permit as a long term record of the work. Alternatively if used with a dry wipe marker, both parts can be cleaned ready for re-use.

Parts 1 and 2 are pre-scored to allow easy separation by hand.

Combined size: 265mm x 100mm

Supplied in packs of 50

Material: PVC

Code	Description
ISTAG50	Pack of 50 Isolation Tags
RWPT01	Water based
	non-permanent pen
RWPT02	non-permanent pen Oil based permanent pen



# **Tag Station**



Size: 600mm H x 500mm W

Ideal for keeping all your safety tags in a central location, accessible to everybody.

- ◆ Maximum tag size 200mm x 100mm
- ◆ 8 clear acrylic tag compartments
- Supplied with or without contents.

Contents included are:

- 1 x RLOT1 (pack 100)
- 1 x RLOT2 (pack 100)
- 1 x RLOT3 (pack 100)
- 1 x RLOT4 (pack 100)
- 1 x RLOT5 (pack 100)
- 1 x RLOT6 (pack 100)
- 1 x RLOT7 (pack 100)
- 1 x RWPT01 Marker pen.

Code	Description
<b>LSETG</b>	Tag Station
<b>LSETGC</b>	Tag Station & contents

### **Disposable Lockout Tags**

These disposable lockout tags measure 145mm x 80mm and are manufactured from Polybond which is a paper like material, fully weatherproof, ideal for indoor or outdoor isolations.

Printed on both sides, each tag carries a standard 'Danger This equipment has been locked out, Do not operate' message with a choice of 7 different reverse messages or blanks to suit various applications.

Supplied in packs of 100 with ties.

#### Front (standard)



# **Reverse Options**







RLOT2

RLOT3







Caution
Lock out
transition in
progress

RLOT6

**RLOT7** 

**Description**Pack of 100 tags with ties

# **LOCKOUT PERSONALISED ID TAGS**

### **Lockout Safety Tags**

Use these tags on machinery which has been locked out. Manufactured from flexible PVC. Supplied in packs of 10 complete with cable ties. Size: 160 x 75mm.

Description

Lockout Safety Tag/Pack 10







DANGER DO NOT **OPEN** This lock/tag may only be emoved by:

RLTT11B

# **Lockout Padlock Fold-Over Tag**

Use these to identify individual's and department's lockout padlocks, or display a safety message. Stays securely in place. Tag faces are 40x40mm. Punched with a 7mm hole to fit most padlocks.

















ราบอเมเนอา

**LOCKED OUT** 















RSHA12

Description

Padlock fold-over tag/Pack 10



# Reinforced Tags

1mm PVC tags, 100mm x 75mm printed on both sides giving a clear caution message. Ideal for use through lock shackles, with a reinforced brass eyelet preventing the tag from tearing.

Code	Description
RPT01	Reinforced Caution Tag



### Photo ID Lockout Tags

Clearly identifies who is in charge of the lockout procedures.

- ◆ Self-laminating tags allow employees to fill in vital information, add a passport sized personal photo and seal it under the attached clear self-adhesive overlay.
- Will resist chemicals, abrasion, grease and solvents.
- Supplied in packs of 10 complete with cable ties.



Description

160mm x 75mm Pack of 10

# **Self-Laminating Danger Boards**

Personalise your safety message with these self-laminating danger boards. Add a photo, write your details and cover with the laminate film for a secure and protected finish. Except for the photo area, laminate is pre-applied for ease.

These danger boards are manufactured from 5mm Foamex, which is durable and lightweight. A 6mm hole, reinforced with brass eyelet, enables attachment to padlocks with chain.

Code	Description
	150 x 75mm Self-laminating Danger Board
SLDB/3	As above with 75mm chain attached



# Personalised ID Tags

These personalised laminated ID tags measure 115mm x 75mm and are printed on both sides with our standard notice. Your employee name and photograph are added which clearly shows who is working on the isolated equipment.



To order, simply email us your photographs and names





# PNEUMATIC LOCKOUT

# Large Electrical and Pneumatic Lockout

 Accommodates a large variety of electrical plugs up to 89mm diameter and 127mm in length as well as male air hose connectors.



- ullet Works on 110V, 220V and 550V plugs.
- ◆ 4 padlocks can be applied.

	Description
RS3901	Electrical/Pneumatic
	lockout





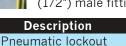
Code

BS11

#### **Pneumatic Lockout**

Isolate pneumatic energy without the expense of installing in-line lockout valves. Our pneumatic lockout is applied to the male fitting, isolating equipment from all compressed air sources.

Accomodates the majority of 6.35mm (1/4"), 9.52mm (3/8") and 12.7mm (1/2") male fittings.





#### **Pneumatic Lockout Station**

Size: 500mm x 440mm




Holds the following:

- 2 x MLH7 Lockout Hasps
- 4 x TT38RED Padlocks
- 1 x RS3901 Electrical/Pneumatic Lockout
- 1 x BS11 Pneumatic Lockout
- 1 x RS3900 Pneumatic Lockout
- 3 x LSE10T Packs of 10 Tags
- 1 x RS3902 Pneumatic Lockout

Code	Description
LSE311FS	Lockout station and contents

# CABLE AND WIRE LOCKOUT



#### **Cable Lockout**

A flexible, cost effective cable lockout ideal for locking off multiple isolators situated next to each other. Can also be used in many other situations such as valve lockouts etc.

The simple gun type operation makes this easy to use. Supplied as standard with 1.8 metre cable.

Code	Description
BS12	Cable lockout 1.8m cable

#### Zinc/Stainless Steel Car Seals

Car seals are manufactured from zinc with a 95cm stainless steel cable attached. Ideal for long term uses, each car seal is self locking so once the cable passes through the body the only way to remove it is by cutting. All seals are individually numbered to prevent tampering and allow easy identification. Supplied in packs of 10.





Code Description
SEAL2 Zinc stainless steel cable car seal/Pack 10

#### Cable Lockout Station

Size: 600mm W x 480mm H



Complete with the following:

- 4 x TT38RED Padlocks
- 3 x LSE10T Packs of 10 Tags
- 2 x MLH7 Lockout Hasps
- 2 x S806 Cable lockouts
- 2 x CLKIT Cable lockouts

Code	Description
LSE310FS	Cable lockout station with contents

# LIVE ELECTRICAL SAFETY - SUBSTATION SAFETY

# 24KV SUBSTATION RESCUE KIT

Essential lifesaving electrical intervention equipment contained in rugged wall mounted enclosure.

- Insulated Rescue Hook rated to 24kV.
- Voltage detector on insulated pole - 5-36kV.
- Safety Insulating Platform rated to 45kV.
- Insulated cable cutters with 30mm jaws rated to 25kV.
- Class 3 (26.5kV) Electrical Insulating safety gloves with case and Talcum powder.
- Dielectric Insulating Safety boots tested to 20kV.
- IP66 grade wall mounted storage box.
- Front panel mounted Emergency Resuscitation Instructions.

Individual components can be changed to suit specific applications and customer requirements.

Dimensions 800H x 600W x 300D mm.

Wall mounted 24kV

Description

SRK24



#### PORTABLE HV ELECTRICAL RESCUE KIT

This kit is designed to be carried in an Emergency Services vehicle to allow safe intervention in the following situations:

- Road accidents with Electric and hybrid cars.
- Work on solar panels and wind turbines.
- Work on electrified railways.
- Major Factories and Data centres.



#### Kit includes:

- 1 x insulating platform
- 1 x pair of Insulating gloves: Class 3 in size 10
- 1 x pair of dielectric overboots size XL: Compliant with EN 50321 Class 0 and ASTM F1117
- 1 x insulating stick equipped with a hook telescopic stick with pentagonal shape for a perfect grip
- 1 x voltage detector: detects all voltages of 127 v AC and above (does not detect DC voltages)
- 1 x insulated cable cutter: 36,000v
- 1 x talc shaker: for easier donning of gloves
- 1 x fabric case for gloves
- 1 x roll adhesive marker tape for marking off an area
- 1 x instructions for use

Code	Description
	Portable High Voltage Electrical Rescue kit - 25kV Portable High Voltage Electrical Rescue kit - 36kV

# ELECTRIC AND HYBRID VEHICLE INTERVENTION KIT

This shadow board panel contains the essential items needed for any motor workshop involved in servicing modern Electric and Hybrid vehicles. You then have the basic equipment needed for an emergency intervention to prevent serious injury through accidents. The kit also includes a simple acid spill kit to deal with spillage from the Lithium Ion power packs.



#### Contents:

- High visibility panel printed with Emergency Resuscitation instructions and Battery acid spill instructions.
- Rescue hook suited up to 1,000V.
- Polycarbonate visor to protect face from molten metal from arcing.
- Insulating Class 0 Electrical safety gloves.
- Storage case for gloves.
- Neutralising salts and litmus paper for acid spills.

Code	Description
ERK1000	Electric vehicle electrical intervention kit

#### HV SAFETY PRODUCT RANGE

We have a full range of HV safety products to suit cable jointers and utilities contractors



# LIVE ELECTRICAL SAFETY - ARC FLASH CLOTHING AND HELMETS

### PROTECT YOUR STAFF FROM THE EXTREME HAZARDS OF AN ARC FLASH

#### What are the hazards?

- · extreme heat of the arc.
- vaporisation of the conductors.
- blast pressure wave.

Our expertise on performing arc flash studies can help you to develop strategies to:

- reduce the level of prospective arc energy,
- mitigate the effect of the hazardous arcs

Meet your HSE requirements and clearly understand:

- the levels of incident energy at each interested location.
- what measurements need to be explored to mitigate the impact of arc energy.

#### ARC FLASH COVERALL KITS

Packaged in a hardwearing holdall the popular 15cal/cm<sup>2</sup> Coverall with reflective tape is combined with pair of arc rated gloves and a class 2 Arc rated polycarbonate visor and

Simple solution to address basic Arc Flash PPE requirements

Please use the code below and replace the \*with the size











Code	Description
KITELE9CR15*	S-3XL 15.0cal/cm <sup>2</sup> Arc Flash Coverall kit with gloves, helmet and visor
KITELE9CR15*	4XL-5XL 15.0cal/cm <sup>2</sup> Arc Flash Coverall kit with gloves, helmet and visor
KITELE9CR15*	6XL 15.0cal/cm <sup>2</sup> Arc Flash Coverall kit with gloves, helmet and visor

#### ARC FLASH SWITCHING SUIT 51 CAL/CM<sup>2</sup>

Three piece arc flash switching suit with a long jacket, bib-and-brace trousers and full hood. Metal free. ATPV rating indicated on all garments.

88cm long jacket (Large) Jacket with zip, Flame Resistant (FR)

Velcro® front closure and

knitted cuffs.

Bib-and-brace trousers with Trousers

adjustable bottom leg openings.

Colour Royal blue Sizes\*

Fabric Permanently Flame Resistant

(FR) UltraSoft®, pre-shrunk.

Thread Aramid

Fabric Std NFPA 70E; ASTM F1506;

OSHA 1910.269; EN ISO 11612; EN ISO 11611; IEC 61482-1-1;

ASTM F1959 &

OEKO TEX STANDARD 100.

Garment Std ASTM F2621; IEC 61482-2

& CE 0339

51.5 cal/cm2 HAF: 93.9% Application Work wear for electrical industry.

NOTE: Gloves sold separatelyplease call for details

Extra Sizes\* (2XL, 3XL +12%)

Code Description ELE9SS51 51 CAL/CM<sup>2</sup> switching suit

#### ARC FLASH SWITCHING SUIT 100 CAL/CM<sup>2</sup>

Three piece arc flash switching suit with long jacket, bib-and-brace trousers and full hood. ATPV rating indicated on all garments.

Jacket 88cm Long jacket (Medium) with Flame Resistant (FR) zip,

FR Velcro® front closure and FR knitted cuffs.

Bib-and-brace trousers with

Trousers adjustable leg openings.

Colour Olive Size\* S - 3XL

Layered 754 g/m<sup>2</sup>. Fabric

Outer Para-aramid, CF, Novoloid. Melamine, Para-aramid, Inner

Meta-aramid. Thread Aramid.

Cuff FR Cotton/Nylon/Spandex. Fabric Std NFPA 70E; IEC 61482-1-1;

ASTM F1959; ASTM F1506;

Garment Std ASTM F2621; SANS 724

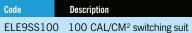
& CE 0339. ATPV1 100 cal/m2

97 7% HAF2

Application Work wear for electrical industry.

NOTE: Gloves sold separatelyplease call for details

Extra Sizes\* (2XL, 3XL +12%)





# **FUSE LOCKOUT**


#### **Universal Lockout Device for Fuse Holders**

- Will lock out most types of fuse holders One size fits all.
- ◆ Lock out 20 Amp to 400 Amp fuse holders.


• 8mm padlock hole - max clamping 5mm.

- ◆ Made from sturdy nylon plastic.
- ◆ Dimensions: 60x35x15 mm wide.









Code
UFL2

**Description**Universal Fuse Lockout

# Slimline Universal Fuse Lockout





Our RFB5 universal fuse lock has similar properties to the UFL2. However, its slimline, low profile design allows this to be used on fuse carriers that are fitted within enclosures, very close to the door.

By using the RFB5, fuse carriers can be locked off and the enclosure door still closed.

Code	Description
RFB5	Slimline Fuse Lockout

#### **Bottle Fuse Lockouts**

The new bottle fuse lockout is available in two sizes to fit DZ3 and D02 Fuses.

Remove the fuse, screw in the lockout device and secure using a cable lockout and padlock.





DO2 for small fuses DZ3 for large fuses



Code	Description
D02	Small bottle fuse lockout
DZ3	Large bottle fuse lockout
DZ3	Large bottle luse lockout

#### **Fuse Lockout Station**

This fuse lockout station includes a selection of lockout equipment for a wide range of applications. Shadow profiles on the board highlight the position of the equipment.

Complete with the following:

- 4 x TT38RED Padlocks
- 1 x S806 Cable Lockout
- 2 x MLH7 Lockout Hasps
- 1 x D02 Bottle Fuse Lock
- 1 x DZ3 Bottle Fuse Lock
- 1 x RFL1 Fuse Lockout
- 1 x RFL2 Fuse Lockout
- 1 x RFB3 Fuse Blockout
- 1 x RFB4 Fuse Blockout
- 1 x RFB5 Fuse Lockout
- 1 x UFL2 Fuse Lockout
- 3 x LSE10T Packs of 10 Tags



Size: 500mm H x 420mm W

Code	Description
LSE308FS	Fuse lockout station with equipment

#### Universal Fuse Lock and Block Kit

An ideal kit for locking and blocking all types of bladed fuses and fuse holders.

This kit contains 5 different devices (UFL2, RFL1, RFL2, RFB3, RFB4), along with a TT38RED padlock, pack of 10 RPT32AR tags and pen, all packed in a strong canvas waist bag allowing contents to be carried at all times



# PLUG AND CONTROLS LOCKOUT

#### IEC detachable Power Cord Lockout

Equipment fitted with the popular IEC type input power connector can now be secured using the IEC lockout. This device will fit most computers, test instruments, power supplies, monitors, lab equipment etc.

The IEC lockout features an elastomeric nose that bulges to firmly grip to the interior surfaces of the connector housing. This palm-sized, lightweight, simple device is made of durable nylon that accommodates a

personal padlock for lockout and security applications.

Code	Description
IEC	IEC lockout





#### **Push Button Lockout Cover**

Designed to fit over push button switches to prevent accidental operation.
Overall 50mm dia. with 30mm dia. hole. Secured with padlock - max. shackle dia. 7mm.

Strong double sided securing tape included.

Code	Description
SC0100	Push button cover



#### **Plug Lockouts**

- Especially developed to secure all types of plugs.
- Completely encloses electrical plugs to prevent accidental reconnection.
- ◆ Two sizes available.

**Model LP330** 90 x 50 x 50mm **Model LP770** 180 x 80 x 80mm

ode	Description
2330	
770	Large plug lockout

### 'Big Red Bag' Control Panel Cover

This 'Big Red Bag' entirely envelops the control panel of machinery and equipment, and is highly visible.

The cover slides over the control panel, from the top, bottom, left or right. The neck of the cover is closed by the toggle cord, and finally the lockout device is tightened and padlock secured.







Code	Description	
BIGRED	'Big Red Bag' control panel cover	
BIGKED	Big Red Bag control panel cover	

### Safety Lockout Bag

Padlockable safety lockout bag ideal for use on larger 3 phase plugs.

Plug and electrical cable are placed inside the bag, the cord is tightened around the cable, then the cord clamp is closed and padlock attached, or multiple padlocks with a lockout hasp.

Ensures the plug cannot be removed until all maintenance work is completed and all padlocks removed.

Size: 460mm H x 250mm W





Code	Description
YSLB1	Safety lockout bag

## **Plug and Pendant Lockout Station**

This plug and pendant lockout station includes a selection of lockout equipment for a wide range of applications. Shadow profiles on the board highlight the position of the equipment.

Complete with the following:

- 4 x TT38RED Padlocks
- 2 x MLH7 Lockout Hasps
- 1 x YSLB1 Lockout Bag
- 1 x R453XXL Pendant Lockout Bag
- 2 x Plugblock plug lockouts
- 2 x RPSL1 Plug Lockouts
- 1 x LP330 Small plug box
- 1 x LP770 Large plug box
- 3 x LSE10T Pack of 10 Tags

Size: 620mm H x 680mm W



Code	Description
LSE314FS	Plug and Pendant lockout station

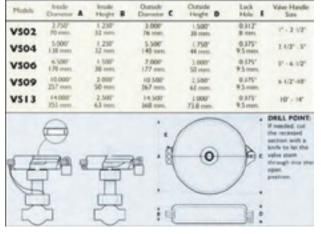
# VALVE LOCKOUT

#### **Gate Valve Lockouts**

Gate valve covers are a simple, low cost, effective way to prevent unauthorised operation of valves. Valve covers consist of two flattened half moons that completely

cover the valve handwheel. Once locked, the cover rotates freely around the handwheel preventing operation.

- Made of strong polypropylene plastic
- ◆ Fully dielectric
- Highly resistant to cracking and abrasion
- Resistant to extreme temperature changes
- Available in 5 sizes to fit handwheels 25mm (1") to 355mm (14")





Red valve covers supplied as standard,

other colours available on request.



	To fit valve handwheel diameter
VS02	25mm to 70mm (1" to 2.1/2") 70mm to 130mm (2.1/2" to 5")
<b>VS04</b>	70mm to 130mm (2.1/2" to 5")
<b>VS06</b>	130mm to 170mm (5" to 6.1/2")
<b>VS09</b>	170mm to 257mm (6.1/2" to 10")
VS13	257mm to 355mm (10" to 14")



### Quarter Turn Ball Valve Lockouts

A quick and simple way of preventing the operation of quarter turn ball valves.

Manufactured from steel with powder coat finish - 2 sizes available, both accept padlocks with a shackle diameter up to

- Easy slide-on application
- ◆ Colour: red



Step 1 Slide on



Step 2 Squeeze together



Step 3 Apply lock

Code	Description		
BS07	To fit valve levers 6mm to 25mm wide To fit valve		
<b>BS08</b>	levers 32mm to 76mm wide		

### Valve Lockout Station

This valve lockout station includes a selection of lockout equipment for a wide range of applications. Shadow profiles on the board highlight the position of the equipment.

- VS13 Gate Valve Lockouts

- 3 x LSE10T Packs of 10 Tags



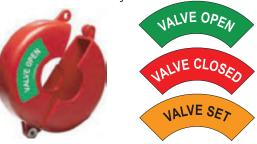
		THION	
VALV	LOCKOUTS	TATION	
THE	MAMA	4400	
	SES 2	当自由	
		44	
		-	
		**	
	The same		
	1000		

Description
Valve lockout station with contents

#### Valve Position Notification Labels

Highly visible labels to notify the position of a locked out valve. They are available in five sizes designed for our range of Gate Valve Lockouts (VS02, VS04, VS06, VS09, VS13).

Supplied as a single sheet with one of each message label on self-adhesive vinyl.



l	Code	Description
	VSET1	Ctatac labole for VOCE, Clicot
	VSET2	Status labels for VS04/Sheet
l	VSET3	
l	VSET4	
	VSET5	Status labels for VS13/Sheet
L		

# **VALVE LOCKOUT**

#### **Ball Valve Lockouts**

Ball valve lockouts are available in 3 sizes to lock your ball valves from 9.5mm (3/8") to 200mm (8"). These simple, easy to use lockouts clamp over the valve lever, preventing the valve from operating, and lock in place using a padlock.

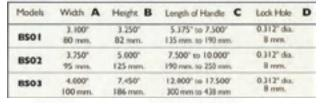






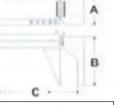
Models BS01 & BS02 can lock valves in the 'open' or 'closed' positions.

Model BS03 locks 'closed' only.

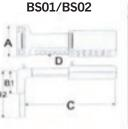








**BS03** 

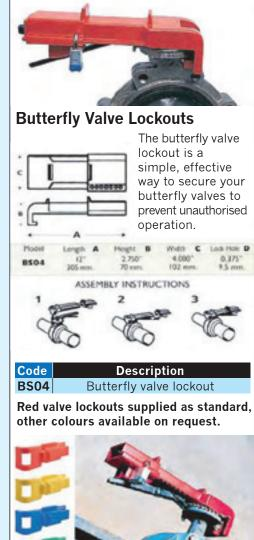








To fit ball valve size Code **BS01** 9.5mm to 31.5mm (3/8" to 1.1/4") **BS02** 37.5mm to 62.5mm (1.1/2" to 2.1/2") **BS03** 50mm to 200mm (2" to 8")



# **KEY STORAGE STATIONS**

### **Key Storage Stations**


Ideal for keeping keys stored in a central location, these mobile and wall mountable key stations are made from 6mm rigid PVC for durability and rigidity.

The mobile station holds 48 keys and comes with a robust handle attached for easy carrying and a protective aluminium foot strip.

The wall mountable stations hold 64 or 125 keys and are pre-drilled for easy installation.

Custom stations can be made to order. Please ask for details.

Code	Description
MKS48	48 Key Board
WMKS64	48 Key Board (Mobile)64 Key Station
<b>WMKS125</b>	125 Key Station



# **CIRCUIT BREAKER LOCKOUT**

# Miniature Circuit Breaker Lockouts

A range of four padlockable circuit breaker lockouts designed to fit most modern single and multiple pole miniature circuit breakers.

Manufactured from strong nylon, this range of miniature circuit breaker lockouts allows breakers to be locked off individually.

Description

CB05 MCB lockout inside

CB06 MCB lockout outside

inside prongs

MCB lockout wide

MCB lockout thumb

prongs

prongs

wheel



#### **CB05**

Push button operated and locates into the 2 holes either side of the breaker switch (see illustration). Fits most popular breakers up to 60 Amp. Will also fit breakers connected with a cross bar. Locates prongs inside.



#### **CB06**

Push button operated and locates into the 2 holes either side of the breaker switch (see illustration). Fits most popular breakers up to 60 Amp. Will also fit breakers connected with a cross bar. Locates prongs outside.



### CB07 Push

Push button operated and locates into the 2 holes either side of the breaker switch (see illustration). Extra wide for larger breakers over 60 Amp. Will also fit breakers connected with a cross bar. Locates prongs inside.





#### **CB08**

Adjustable thumb wheel operation and fits larger or multi-pole circuit breakers connected with a cross bar. No holes in the breakers are required.



# 'No Hole' Circuit Breaker Lockouts

This range of 'No Hole' circuit breaker lockouts are ideal for breakers that do not have any built in locking facility. The unique design, with thumb wheel operation clasps onto the switch providing secure locking protection. Available in 3 sizes. Can be used with lockout cleats for hard to lock longer sliding switches and switches with large angular rotation.

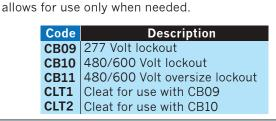






Lockout Cleats

Compatible with models CB09 and CB10, ensures positive lockout for hard to lock long sliding switch throws and switches with a large angular rotation. Snap-on and off design



**CB09** Fits switches 16.5mm wide x 11.6mm thick (up to 277 Volt). **CB10** Fits switches 41.2mm wide x 13.9mm thick (480/600 Volt).

CB11 Fits oversized switches 63.5mm wide x 22.2mm thick

# (usually 480/600 Volt).



# MCB 'Toggle Lock'

Possibly the simplest yet most versatile MCB lockout in our range. The CB12 'Toggle Lock' simply fits over the MCB toggle, and then the internal grub screw is tightened using a small flat screwdriver which secures the CB12 onto the toggle. Once tight and secure, insert a padlock which blocks access to the grub screw so the device cannot be removed or toggle operated until the lock is removed.













Code

**CB07** 

**CB08** 

# **CIRCUIT BREAKER LOCKOUT**



### MCB 'Toggle Lock'

Possibly the simplest yet most versatile MCB lockout in our range. The CB12 'Toggle Lock' simply fits over the MCB toggle, and then the internal grub screw is tightened using a small flat screwdriver which secures the CB12 onto the toggle. Once tight and secure, insert a padlock which blocks access to the grub screw so the device cannot be removed or toggle operated until the lock is removed.















### Grip Tight **MCB Lockouts**

Secure mounting for a solid lockout. Grips tight with simple thumb turn and clamping handle. The Grip Tight Circuit Breaker lockout offers superior holding power compared to other devices.



Universal fit. Exclusive design accommodates many styles of breaker toggles.

#### **Durable construction.**

The Grip Tight lockouts are made of powder coated steel and reinforced polymer to operate in harsh conditions.

# Two styles available:

Model CB13 locates sideways onto the toggle and is ideal for tall and wide toggles.

Model CB14 locates over the toggle and is ideal for use with single and double toggles.

#### Compact design.

The narrow profile permits side-by-side breaker lockout. These compact devices are also easy to carry and easy to store.

#### **Easy Operation:**

1) Move breaker to off position. Open red handle.



2) Place CB14 lockout over breaker toggle (CB13 fits sideways). Turn black knob clockwise until grips touch toggle. Do not overtighten. When the handle is closed the grips will tighten against the toggle.





3) Move lockout handle to closed position. Check that lockout is secure and breaker can not be moved to 'on' position. Apply padlock.

Code	Description
CB13	Grip Tight MCB lockout
CB14	Grip Tight MCB lockout

### 480-600V Lockout Perfect for locking out

**Breaker Blocker** 

oversized and irregularly shaped switches.

Self-adhesive backed rails are permanently installed onto an electrical panel. Simply clean panel surface and adhere.

No drilling required!



Red 190mm blocking bar (indicates locked off)

#### CB15B

Green 190mm blocking bar (indicates locked on)

#### CB15C

Mounting Rails

#### CB15D

Blocking Bar Holder





Blocking

Bar Holder

Breaker BlockerKit

# **Breaker Blocker Kit**



Code	Description
CB15	Breaker Blocker Kit
	containing: 2 yellow
	mounting rails,1 red
	blocking bar, 1 green
	blocking bar, 1
	blocking bar holder and
	3 alcohol wipes.

### **Breaker Blocker Components**

Code	Description
	190mm red blocking bar (pack of 5)
CB15B	190mm green blocking bar (pack of 5)
CB15C	101mm yellow mounting rail (pack of 2)
CB15D	Blocking bar holder (pack of 5)

# CIRCUIT BREAKER LOCKOUT



#### **Universal Lockout for Miniature Circuit Breakers**

- Will lock out many types of miniature circuit breakers.
- Locks out 1 pole through to 4 pole circuit breakers.
- ◆ Dimensions: 45mm x 25mm x 10mm.
- Made from durable plastic.
- Maximum clamping 8 mm.
- 8mm padlock hole.

Code	Description
UCL1	MCB lockout







### **Universal Lockout for Moulded Case Circuit Breakers**

- Locks out most types of moulded case circuit breakers.
- Locks out 1 pole through to 4 pole circuit breakers.
- ◆ Dimensions: 51mm x 25mm x 23mm.
- Made from durable plastic.
- Maximum clamping 13mm.
- 8mm padlock hole.

Code	Description
UCL2	Moulded case lockout







### **Lockout for Large Circuit Breakers**

- Locks out most types of large circuit breakers with a toggle.
- Locks out 1 pole through to 4 pole circuit breakers.
- Made from durable plastic.
- Dimensions: 125mm x 63mm x 40mm wide.
- 8mm padlock hole.
- Clamping 12mm to 19mm.

Code	Description
UCL5	Large toggle



### **Universal Multi-Functional Breaker Lockout**

Designed to fit most MCB's and main switches our CB17 is ideal for use on domestic and industrial applications.

Extra length clearance on the toggle side allows the device to be used on breakers with extra long toggles, as well as the standard size.

Thicker main switches are accommodated on the opposite side making this 2-in-1 device truly multi-functional in today's market.

Code	
CB17	Multi-functional lockout

# Merlin Gerin Powerpact 4c Toggle Padlocking Attachment

This device locates in the slot behind the switch toggle when in the off position, blocking its operation. Adding a padlock prevents unauthorised operation and secures the device in place when the breaker is in the off position.

Code	Description
MG29370	Merlin Gerin toggle attachment

# **Circuit Breaker Lockout Station**

Complete with the following:

- 4 x TT38RED Padlocks
- 2 x MLH7 Lockout hasps
- 2 x CB05 MCB Lockouts
- 2 x CB06 MCB Lockouts
- 2 x CB07 MCB Lockouts
- 2 x CB08 MCB Lockouts
- 6 x CB12 MCB Lockouts
- 2 x CB17 MCB Lockouts
- 2 x UCL1 MCB Lockouts
- 2 x UCL2 MCB Lockouts
- 2 x UCL5 MCCB Lockouts
- 3 x LSE10T Packs of 10 Tags

Size: 540mm H x 440mm W

Code Description LSE315FS Circuit breaker lockout station



# **CIRCUIT BREAKER LOCKOUT KITS**

#### Starter Circuit Breaker Lockout Kit



This is an ideal starter circuit breaker lockout kit for individual use. It contains 5 individual breaker lockouts, a single safety tag and a TT38RED padlock keyed to differ. All packed in a mini pouch with belt loop which allows the products to be carried at all times.

Code	Description
SCBKIT	Starter MCB Lockout/Tagout kit

# Intermediate Circuit Breaker Lockout Kit

This circuit breaker/isolator lockout kit is our best seller and is ideal for electricians and engineers who regularly work on various applications where power is isolated via circuit breakers or electrical isolators.

Designed for use in today's industrial applications this kit includes twelve different types of breaker lockout, models CB01, CB02,

CB03, CB04, CB05, CB06, CB07, CB08, CB09, CB12, CB16 and UCL1 which will cover the majority of the applications in today's industry.

Also included is our most popular MLH1 stainless steel lockout hasp, two individual TT38RED padlocks and a pack of our RPT29AR re-usable 'Do Not Operate' tags, along with a non-permanent marker and ties for



Intermediate MCB Lockout/Tagout kit

Code ECBKIT

#### **Domestic Circuit Breaker Lockout Kit**

This circuit breaker/isolator lockout kit is aimed at the domestic electrician who regularly works on various applications where power is isolated via circuit breakers or electrical isolators.

The kit includes six different types of breaker lockout, models CB05, CB09, CB12, CB13, CB16 and UCL1 which cover the majority of domestic applications, usually breakers up to 63 amp.

Also included in the kit is our MLH1 multiple lockout device to allow more than one padlock to be applied at any point of isolation, a TT38RED individual padlock, and a pack of LSE10T 'Do Not Operate'

tags with marker pen for clear lockout identification.

All supplied as a kit in a strong canvas bag which can be worn around the waist allowing contents to be carried at all times



Code	Description
DCBKIT	Domestic MCB Lockout/Tagout kit

#### **Ultimate Circuit Breaker Lockout Kit**

This circuit breaker/isolator lockout kit is the ultimate for locking off circuit breakers in domestic/industrial applications.

It contains one each of the devices, models CB01, CB02, CB03, CB04, CB05, CB06, CB07, CB08, CB09, CB10, CB11, CB12, CB13, CB14, CB15, CB16, UCL1, UCL2, UCL5, S2391, S2390, CLT1 & CLT2.

Also included are two of our MLH1 lockout hasps, four individual TT38RED padlocks and a pack of LSE10T 'Do Not Operate' tags with pen.

Ideal for group use or just to cover every type of MCB/toggle switch application in today's market.



Code	Description
UCBKIT	Ultimate MCB Lockout/Tagout kit
OCBKII	Ultimate MCB Lockout/ lagout kit

# **INDUSTRIAL LOCKOUT KITS**

#### KIT0

A great starter kit, ideal for individuals, this kit contains equipment for locking off small ball valves, gate valves, pneumatic equipment, circuit breakers, toggle switches and electrical isolators.



Kit includes:

- 1 x SBOX02 Storage box
- 1 x BS01 Ball valve lockout
- 1 x CLKIT Cable lockout
- 1 x MLH1 Lockout hasp
- 2 x TT38RED Individual padlocks
- 1 x LSE10T Pack of 10 safety tags
- 1 x RWPT01 Non-permanent marker
- 1 x BS10 Adjustable gate valve lockout
- 1 x BS11 Pneumatic lockout
- 1 x CB05, CB12 and CB16 circuit breaker lockout

Code	Description
KIT0	Starter lockout kit box and contents

# **LOTO Equipment** Storage Bag

Storage bag supplied empty so you can create your own custom kits, tailored to your specific requirements.



Code	Description
BAG22	LOTO equipment storage bag

# Lockout/Tagout Safety **Equipment Box Holder**

Wall mounted, ideal for keeping your lockout kit nearby and in a prominent position. Holds SBOX02 Medium lockout box, KITO and KIT1.



Size: 450mm H x 450mm W

Kit box not included

Code	Description	
LSE320	Lockout/tagout equipment box holder	

#### KIT1

A great intermediate kit, ideal for individuals or small groups/departments. This kit contains equipment for locking off ball valves, gate valves, pneumatic equipment, circuit breakers, toggle switches, electrical isolators and portable equipment.



#### Kit includes:

- 1 x SBOX02 Storage box
- 1 x BS01 Ball valve lockout
- 1 x BS02 Ball valve lockout
- 1 x CLKIT Cable lockout
- 2 x MLH1 Lockout hasp
- 4 x TT38RED Individual padlocks
- 1 x V480 Gate valve lockout
- 1 x V481 Gate valve lockout
- 1 x V482 Gate valve lockout
- 1 x BS11 Pneumatic lockout
- 1 x YSLB1 Lockout bag
- 1 x CB05, CB12 and CB16 Circuit breaker lockout
- 3 x LSE10T Pack of 10 safety tags 1 x RWPT01 Non-permanent marker

Code	Description	
KIT1	Intermediate lockout kit box and contents	

#### KIT2

A great comprehensive kit ideal for groups/departments. This kit contains equipment for locking off ball valves, gate valves, pneumatic equipment, circuit breakers, toggle switches, electrical isolators, portable equipment and any device that utilises the popular IEC60320 input connector.



#### Kit includes:

- 1 x SBOX03 Storage box
- 1 x BS01 Ball valve lockout
- 1 x BS02 Ball valve lockout
- 2 x CLKIT Cable lockout
- 4 x MLH1 Lockout hasp
- 8 x TT38RED Individual padlocks 1 x V481 Gate valve lockout
- 1 x Each circuit breaker lockout 1 x V482 Gate valve lockout CB01 to CB16, UCL1, UCL2, 3 x LSE10T Pack of 10 safety tags UCL5, S2391, S2390
- 1 x CLT1, CLT2 Lockout cleats
- 3 x BS11 Pneumatic lockout
- 1 x YSLB1 Lockout bag
- 1 x LP770 Plug lockout
- 1 x IEC Connector lockout 1 x V480 Gate valve lockout
- - 1 x RWPT01 Non-permanent marker
- Code Description KIT2 Comprehensive lockout kit box and contents

# **GROUP LOCKOUT**



### 5-Lock Safety Lockout Boxes

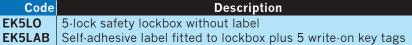
This safety lockout box has 5 individually keyed locks to facilitate group lockout. Each worker removes and retains their key which ensures that access to the contents of the lockout box cannot be released until each of the keys has been returned by its respective

- Made of heavy duty grey coated steel
- All keys are 'keyed to differ'
- Internal steel shelf and 3 hooks
- Hole punched flange top and bottom for additional padlocks
- ◆ Dimensions: 230mm H x 155mm W x 90mm D

#### **Optional Customised Self-adhesive Labelling**

Personalise your 5-lock lockout box with custom text and/or logo. Label design is shown left, just change the text and/or add logo (specify text/supply logo when ordering).

Supplied with 5 write-on key tags.





### **Wall Mounted Group Lockout** Box

Manufactured from high quality impact resistant plexiglass, these lockout boxes are ideal for group lockout situations.

Complete with 16 key hangers and a

clear tamper proof sliding cover which allows the contents to be easily viewed/checked.

Code	Description	
GLB1	Wall mounted group lockout box	

# **Single Work Permit Station**

Size: 560mm H x 740mm W



Complete with the following:

1 x GLB1 Lockout box

1 x RRWP1 Permit to work wallet

Permit documents and padlocks not included

Code	Description
LSE312FS	Single work permit station

### Group Lockout Station

Size: 1220mm H x 1220mm W



3 x GLB1 Lockout boxes

3 x RRWP1 Permit to work wallets

22 x TT38RED Padlocks

9 x LSE10T

Permit documents not included


Code	Description
LSE313FS	Group lockout station

# **PERMIT TO WORK**

### Permit To Work Forms Help Promote Safe Work Systems

The process for planning, organising, controlling and reviewing work activities should form an integral part of every Health & Safety Management System. Before all lockout and maintenance work is undertaken a risk assessment should be conducted and a

The permit should specify work to be done, precautions to be taken and ensure that all possible hazards are considered. It is used when normal safe systems need to be removed for maintenance or if new hazards could be caused by work.



# A4+ Permit Document Wallet

Provides ultimate protection and ease of viewing of permits or documents at the point of use.

- UV and moisture resistant transparent plastic.
- Easy access side-zip closure from top to bottom.

Code	Description
RRWP1	Permit document wallet

These permits include a section on Risk Assessment which is required under the Management of Health & Safety at Work and other regulations.

> Permits are 3-part (top plus 2 carbon copies) with a convenient card backing, which is also an A4 sign.

> > Sold as packs of 10 of one type.

#### **PERMIT TYPES AVAILABLE**

Code	Permit Type
RWP01	Hot Work
	Working at Heights
RWP03	Confined Spaces
RWP04	Electrical Work
RWP05	General Work
RWP06	Pressure Testing
	Excavation Work
RWP08	Window Cleaning
RWP09	Lifting Equipment
	Operations
RWP10	Overhead Cranes
	Breaking Lines
RWP12	Hazardous Substances
RWP13	Asbestos Present
RWP14	Asbestos (no register
	available)

#### Description

A4 Permit/Pack 10

#### **Permit Control Board**

Size: 660mm H x 300mm W



Complete with:

1 x RRWP1 permit document holder 1 x GLB2 group lock box.

Permit documents are not included.

Code	Description
LSE317FS	Permit control board

# **Lockout Safety Station**

Keeps all Permits to Work together in a central location.

- Manufactured from lightweight 5mm PVC for easy mounting, but durable to factory conditions.
- The backboard is fitted with a clear perspex tray to hold your file and documents securely in place.



Lockout Safety Station

	The state of the s
0:	750 II 400
51	ze: 750mm H x 400m
Code	Description

RFCS05


# **Work Permit Station**

Size: 900mm H x 1220mm W

These stations allow you to keep a record of all issued permits along with blank permits ready for use. Complete with:

4 x RRWP1 permit document holders

4 x A4 acrylic trays.



# **LOCKOUT STATIONS**

### LSE301 **Lockout Station**

Size: 400mm H x 280mm W



Supplied with the following: 4 x TT38RED Padlocks 1 x LSE10T Pack of 10 Tags

## LSE302 **Lockout Station**

Size: 400mm H x 280mm W



Supplied with the following:

- 4 x TT38RED Padlocks
- 1 x LSE10T Pack of 10 Tags
- 1 x MLH5 Lockout Hasp 25mm

Code	Description
LSE301	Station only
LSE301FS	Station & contents
LSE302	Station only
LSE302FS	Station & contents

### **LSE304 Lockout Station**

Size: 520mm H x 660mm W



Supplied with the following:

20 x TT38RED Padlocks

8 x LSE10T Pack of 10 Tags

2 x MLH5 Lockout Hasps 25mm

Code	Description
LSE304	Station only
LSE304FS	Station & contents

#### **LSE303 Lockout Station**

Size: 540mm H x 360mm W



Supplied with the following: 10 x TT38RED Padlocks 4 x LSE10T Pack of 10 Tags 1 x MLH5 Lockout Hasp 25mm

Code	Description
LSE303	Station only
LSE303FS	Station & contents





50 x TT38RED Padlocks 6 x LSE10T Pack of 10 Tags

5 x MLH5 Lockout Hasps 25mm 1 x RWPT01 Pen

Code Description LSE305 Station only **LSE305FS** Station & contents

# **LOCKOUT STATIONS**

### **LSE200 Lockout Station**

Size: 600mm H x 800 W

Designed with steel bars instead of individual hooks. Padlocks can be locked onto the station with the key inserted ready for use, or without the key which is ideal for deterring theft.

Supplied with or without contents.



#### Supplied with

50 x TT38RED Individual padlocks

- 3 x MLH1 lockout hasp
- 4 x Packs of RPT29AR tags
- 1 x RWP04 pack of electrical work permits

Code	Description
LSE200	Station only
LSE200FS	Station and contents

Description

Lockout station and contents

# LSE306 Departmental Lockout Station Shadow Board

Size: 800mm H x 1220mm W Supplied with or without contents.



Supplied with the following:

100 x TT38RED Padlocks

10 x MLH5 Lockout Hasps 25mm

9 x LSE10T Packs of 10 Tags

1 x RWPT01 Pen

Code	Description
LSE306	Lockout station only
LSE306FS	Lockout station and contents

### LSE307 Equipment Lockout Station Shadow Board

A complete system which includes equipment for locking off ball valves, gate valves, butterfly valves, portable electrical equipment, electrical isolators, circuit breakers, pneumatic equipment and any device that utilises the popular IEC input connector.

Size: 800mm H x 1220mm W



Supplied with the following:

- 9 x LSE10T Packs of 10 Tags
- 1 x BS16R Ball Valve Lockout
- 1 x BS17R Ball Valve Lockout
- 5 x MLH5 Lockout Hasps 25mm
- 1 x LP330 Small Plug Lockout
- 1 x LP770 Large Plug Lockout
- 1 x VS02, VS04, VS06, VS09,
  - VS13 Gate Valve Lockouts
- 1 x CLKIT Cable Lockout
- 1 x IEC Lockout
- 1 x RWPT01 Pen
- 2 x BS11 Pneumatic Lockouts
- 12 x TT38RED Padlocks
- 2 x CB05 MCB lockouts
- 2 x CB06 MCB Lockouts
- 2 x CB07 MCB Lockouts
- 2 x CB08 MCB Lockouts
- 2 x UCL1 MCB Lockouts
- 2 x UCL2 MCB Lockouts
- 2 x UCL5 MCB Lockouts
- 2 x CB17 MCB Lockouts
- 2 X UFL2 Fuse Lockouts

Code

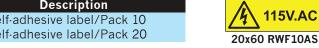
LSE307FS

# **ELECTRICAL SAFETY LABELS**

### **Electrical Safety Labels**

Ideal for all of your inspection and safety requirements. Packs of 10 or 20, subject to size. Sizes are in mm.

	, , , , , , , , , , , , , , , , , , ,
Size	Description
50x50mm	Self-adhesive label/Pack 10
20x60mm	Self-adhesive label/Pack 20





240V.AC









































Danger Back of this panel is live



50x50 RW55AS

50x50 RWF22AS 50x50 RWF14AS 50x50 RWF15AS 50x50 RWF16AS

50x50 RW86AS

50x50 RW07CS

50x50 RW87AS



# Voltage Labels

A range of high visibility voltage labels designed for use on fuse boxes, circuit breakers and other electrical equipment.

Manufactured from self-adhesive vinyl, these labels will withstand temperatures from -40°C to +100°C. Sold in packs of 10.

To order replace asterisk (\*) with: **A** (20x60mm) **B** (30x90mm) **C** (40x120mm) Example: RVT01A is 110 volts (20x60mm)

> Size 20x60mm 30x90mm 40x120mm



RVT01\*

**240 VOLTS** RVT05\*

**115 VOLTS** 

400 VOLTS

RVT02\*

RVT08\*

220 VOLTS RVT03\*

415 VOLTS

RVT06\*

**230 VOLTS** RVT04\*

440 VOLTS RVT07\*

Danger

240 volts

# Safety Labels

These internationally recognised labels, supplied in packs of 250, will help you identify and understand potentially hazardous situations quickly.

Made from self-adhesive vinyl.

Label size is 50x50mm.

Size	Description
50x50mm	Self-adhesive label/Pack 250



400 volts RLR35S RLR14S





RLR22S







<u> 4</u>

**Danger** 

Mains

voltage







14

Danger

Live

terminal



Danger

230 volts





4

Danger

High

voltage

RLR12S

# **ELECTRICAL SAFETY LABELS**

### **Electrical Cable Marking Labels**



Highly visible cable marking labels. Easy to apply, simply peel off the label backing and fix around your electrical cable.

Self-adhesive vinyl. Size is 30x90mm. Sold in packs of 250 labels.

Size 30mm x 90mm






SHOCK BISK



RCA01AC





RCA01AE



RCA01AF





YT348 ROT GETEST 4

RCA01AG RCA01AH

### Write-On Cable Marking Labels

Simply write on vour information. peel off the label backing and fix around your electrical cabling.

Self-adhesive vinvl. Size is 40x90mm. Sold in packs of 250 labels.



DO NOT USE

DO NOT USE

signed





EQUIPMENT No.

paußis əteb

ЕФПРМЕИТ ИО.

RCA02AD

signed







# **Plug Warning Labels**

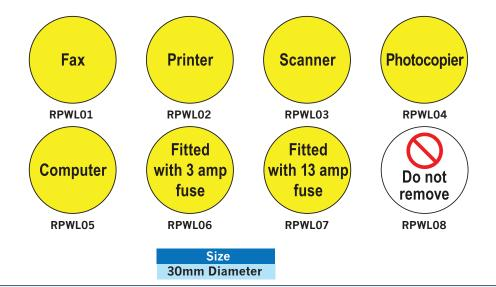
DANGER ELECTRIC SHOCK RISK

DANGER

RCA01AB

Highly visible warning labels for plug identification. Supplied in packs of 10

RCA01AD



#### **LOTO Authorised Labels**

50mm diameter, self adhesive. Clearly identify who is authorised to lockout. Ideal for distribution after training.





# WEEE Regulation Labels

The Waste Electrical and Electronic Equipment Directive (WEEE) aims to encourage the reuse and recycling of electrical equipment. All electrical equipment put onto the market in the EU has to be labelled to conform to the directive.

- Designed and manufactured to BS EN 50419.
- Extremely durable remaining intact and legible for the life of the equipment.
- Two styles: flat self-adhesive or a cable wrap-around self-adhesive RCA01AJ.
- Supplied in packs of 250.



Code	Description
RWRL1	13x10mm flat label
RWRL2	20x15mm flat label
RCA01AJ	90x30mm cable label



### Plug Tab

Use this plug tab to notify people that a plug socket or appliance must remain on.

- An extremely simple, safe and low cost device.
- It can be used wherever a 13 amp main plug is connected to a socket.
- Made from insulating material.
- Supplied in packs of 25.

Code RPLG1

# **ELECTRICAL SAFETY LABELS**



### **Electrical Inspection Labels**

Identify electrical equipment easily and quickly by using these self-adhesive inspection labels. Supplied in packs of 250.

> Size 25mm x 40mm 40mm x 75mm

# TESTED

signed dated

25x40 ROF14AS 40x75 RQF14BS

**ELECTRICAL** SAFETY PASSED

25x40 **ROF39AS** 

40x75 RQF39BS

# MODEL NO.

25x40 **RQF32AS** RQF32BS 40x75

AWAITING INSPECTION

25x40 ROF01AS 40x75 RQF01BS

ELECTRICAL SAFETY TESTED

25x40 ROF93AS 40x75 RQF93BS

**DO NOT USE** UNTIL **CALIBRATION** COMPLETED

25x40 ROF22AS 40x75 RQF22BS

# CALIBRATED

signed dated

25x40 ROF15AS **RQF15BS** 40x75

# INSPECTED

25x40 ROF13AS 40x75 RQF13BS

# SERVICED BY

25x40 **RQF33AS** 40x75 RQF33BS

# DO NOT USE

signed dated

25x40 **ROF12AS** 40x75 RQF12BS

#### ELECTRICAL **SAFETY**

# FAILED

25x40 **ROF37AS** 40x75 RQF37BS

# **CALIBRATION** NOT REQUIRED

**RQF23AS** 25x40 40x75 RQF23BS

### PASSED

signed dated

25x40 ROF02AS RQF02BS 40x75

# DATE INSTALLED

25x40 ROF35AS 40x75 RQF35BS

#### REPAIRED BY

25x40 **RQF34AS** RQF34BS 40x75

# CALIBRATION DUE

signed dated

25x40 ROF31AS 40x75 RQF31BS

#### ELECTRICAL SAFETY NOT TESTED DO NOT USE

25x40 ROF38AS 40x75 RQF38BS

### NOT **CALIBRATED DO NOT USE**

ROF24AS 25x40 40x75 RQF24BS

### Photovoltaic 'PV' Labels

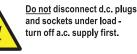
Photovoltaic 'PV' Labels available in high grade self adhesive vinyl.

Supplied individually or in packs of 250.



PV Array d.c. Junction Box. Danger - contains live parts during daylight.

25mm x75mm VC1



and sockets under load turn off a.c. supply first.

25mm x75mm VC2



Inverter - Isolate a.c. and d.c. before carrying out work.

25mm x75mm VC4



PV Array d.c. Isolator. Danger - contains live parts during daylight.

VC3 25mm x75mm



PV system - main a.c. Isolator.

25mm x75mm

VC5



Do not work on this equipment until it is isolated from both mains <u>and</u> on-site generation supplies

Isolate on-site generator at Isolate mains supply at **Dual Supply** 

40mm x100mm

#### **INDIVIDUAL**

Code VC1 VC<sub>2</sub> VC3

VC4 VC<sub>5</sub> VC<sub>6</sub>

# PACK OF 250

Code VC1PACK VC2PACK VC3PACK VC4PACK **VC5PACK** 

VC6PACK

#### **Electrostatic Labels**

Electrostatic labels conform to BS CECC 00015; Part 1: 1991. Basic specification for protection of Electrostatic Sensitive Devices.



RW81AS 15x15 RW81BS 25x25 50x50 **RWA7AS** 100x100 RWA7BS



150x500 RWB10AS



30x75 RW53AS



150x500 RWA6AS

Code	Description
	Description
RW81AS	15x15mm self adhesive label/Pack 10
RW81BS	25x25mm self adhesive label/Pack 10
RWA7AS	50x50mm self adhesive label/Pack 10
RWA7BS	100x100mm self adhesive label/Single
RW53AS	30x75mm self adhesive label/Pack 10
RWB10AS	150x500mm self adhesive label/Single
RWA6AS	150x500mm self adhesive label/Single

# HOUSKEEPING AND ELECTRICAL POSTERS

### **Housekeeping Posters**

Get your workforce into good housekeeping habits with this range of posters. They are a light-hearted way of conveying a 'Good Housekeeping' message and will brighten up any office or factory. Made from 1mm semi-rigid PVC. Size is 600mm x 400mm.

Made from durable 1mm PVC



#### Description

600x400mm Housekeeping poster 1mm PVC













RHKP1

RHKP2

RHKP3

RHKP4

RHKP5

RHKP6













RHKP7

RHKP8

RHKP9

RHKP10

RHKP11

RHKP12

# Lockout Poster Know How to Lock Off Accidents

Step-by-step guides to lockout procedures.

- ◆ Learn how to lock-off accidents in 8 simple steps.
- Highlight all the safety steps that must be followed to achieve effective lockout safety.
- ◆ Wallchart measures 600mm x 400mm.

Code	Description
RLOTA1	Lockout Poster 600 x 400mm

### **Electrical Wiring Regulations**

An amendment to BS 7671:2001 (The IEE Wiring Regulations) states that new cable core colours must be used for all fixed wiring in electrical installations in the UK.

The poster (right) explains the colour changes in more detail.

The notice (below) must be fixed at the distribution board or consumer unit.

# Caution

This installation has wiring colours to two versions of BS 7671.

Great care should be taken before undertaking extension, alteration or repair that all conductors are correctly identified.

This notice is available in a range of sizes and materials to suit your requirements. See below.



**RWC109** 840x570mm

Code	Description
RWC109	600mm x 400mm Know Your Wiring Colours poster
RPW36Z	50mm x 70mm self-adhesive label/Pack 10
RPW37Z	50mm x 70mm self-adhesive label/Pack 250
	150mm x 200mm rigid 1mm PVC sign
RPW34ZS	150mm x 200mm self-adhesive vinyl sign
RPW35ZR	300mm x 400mm rigid 1mm PVC sign
RPW35ZS	300mm x 400mm self-adhesive vinyl sign

# **ELECTRICAL AND LOTO SAFETY POSTERS**

# **Safety Posters**

Create and maintain awareness, avoiding the dangers of the workplace, by informing everyone about potential hazards.





Made from durable 1mm PVC



600x400mm RWC140

### **Electricity Safety Posters**



600x400mm RSTP8



600x400mm RWC76




600x400mm RWC191



600x400mm RWC184



600x400mm RWC161



600x400mm RWC109


# Lockout/Tagout Safety Posters




600x400mm RLOTA8




600x400mm RLOTA1



600x400mm RLOTA7



600x400mm RLOTA3



600x400mm RLOTA6



600x400mm RLOTA4



LOCK OUT, LOCK OUT

ACCIONAT ALEXAND

LOCKOUT / TADOUT

LOST OF THE PROPERTY

THERE'S AN ACCIDENT

A FIGURE TO HAPPAIN

600x400mm RLOTA5

# **GENERAL SAFETY POSTERS**



600x400mm RHKP12



600x400mm RWC121



600x400mm RSP06A



600x400mm RSP10A



600x400mm RTH03



600x400mm **RWC160** 



600x400mm RPG23




600x400mm **RWC91** 



600x400mm RPG29



600x400mm RRSP1



600x400mm **RWC108** 



600x400mm RWC52



600x400mm **RWC156** 



600x400mm RWC61



600x400mm RWC2



600x400mm RWC06



600x400mm RWC81



600x400mm **RWC171** 



600x400mm RFWC31



600x400mm RFWC21

### **Energy Saving Message Labels**

Use these labels as part of your energy saving campaign to create awareness within your workplace.

Size: 32mm diameter. Material: Self-adhesive Vinyl

#### Description

Self-adhesive labels 32mm diameter/Pack 250







# **ELECTRICAL HAZARD WARNING SIGNS**



Danger
High voltage test area

High voltage test area
400x300 Rigid RPW12AR 400x300 Rigid RW184AR



400x300 Rigid RW184AR S/A RW184AS



200X150 S/A RWC31AS



400x300 Rigid RW58BR



300X400 Rigid RW153AR S/A RW153AS



200X150 S/A RS10AS




400X300 Rigid RW85BR S/A RW85BS



120x90 Rigid RMC13AR S/A RMC13AS



200X150 S/A RWM18AS



300X400 Rigid RWM93AR S/A RWM93AS 450X600 Rigid RWM93BR




300X400 Rigid RV14AR



150X225 Rigid RWM49AR S/A RWM49AS



150X225 Rigid RWM75AR S/A RWM75AS



300X400 Rigid RWM20AR S/A RWM20AS 450X600 Rigid RPW90YR



Label 40x60 S/A RWB3AS



300x450 Rigid RWM21AR S/A RWM21AS



75x110 Rigid RWM19AR S/A RWM19AS



Label 25 x 50 S/A RPW57AS



450x600 Rigid RMK2YR



150x225 Rigid RWM57AR S/A RWM57AS



150x225 Rigid RWM63AR S/A RWM63AS 300x450 Rigid RWM63BR S/A RWM63BS



150x225 Rigid RWM95AR S/A RWM95AS 300x450 Rigid RWM95BR S/A RWM95BS



150x225 Rigid RWM94AR S/A RWM94AS 300x450 Rigid RWM94BR S/A RWM94BS

Made from durable 1mm PVC or flexible self-adhesive vinyl.





### Code/Size RPW57AS RWB3AS 75x110mm 120x90mm 150x225mm 200x150mm 300x400mm 450x600mm

Can't see the sign you need?
Give us call and we will make it for you.

# **ELECTRICAL HAZARD WARNING SIGNS**



200x150 Rigid RW75AR S/A RW75AS



100x75 Rigid RPW63CR 400x300 Rigid RW63AR



200x150 Rigid RWA9AR



400x300 Rigid RWB5AR



400x300 Rigid RW335BR



200x150 Rigid RW336AR



400x300 Rigid RTA41BR 800x600 Rigid RTA41AR



200x150 Rigid RW65BAR



200x150 Rigid RW65BR S/A RW65BS



200x150 Rigid RW50AR S/A RW50AS



200x150 Rigid RW48CR S/A RW48CS 400x300 Rigid RW48BR



200x150 Rigid RWC30AR S/A RWC30AS 400x300 Rigid RPWC3AR



200x150 S/A RW72AS



400x300 Rigid RW178AR S/A RW178AS



200x150 Rigid RW45BAR S/A RW45BAS



200x150 Rigid RW83XR 400x300 Rigid RPW83AR



150x150 Rigid RW07DR S/A RW07DS 300x300 Rigid RW07ER



Label 25x25 S/A RW07JS Label 50x50 S/A RW07CS



S/A RW44AS 400x300 Rigid RW44BR S/A RW44BS 800x600 Rigid RTA06AR



200x150 Rigid RW07GR S/A RW07GS 400x300 Rigid RW07HR S/A RW07HS



200x150 Rigid RW45AR S/A RW45AS 400x300 Rigid RPW45AR S/A RPW45AS



200x150 Rigid RW54AR S/A RW54AS 400x300 Rigid RW54BR



400x300 Rigid RW341AR

Made from durable 1mm PVC or flexible self-adhesive vinyl.



RSL17S



450x600 Rigid RWC33AR

# Men working on electrical circuits

#### Code/Size

RW07JS - pack of 10 RW07CS - pack of 10 100x75mm 150x150mm 200x150mm 300x300mm 400x300mm 450x600mm

800x600mm

### **Handy Safety Label Packs**

Always there when you need them and easy to store. Self-adhesive vinyl. Size is 50mm x 150mm.

Code RSL17S

# **CUSTOM PRODUCTS**

# If you would like a custom product, contact us to discuss your requirements.




Lockout Station 800mm H x 600mm W



**Key Station** 800mm H x 600mm W



**Key Exchange Box** 



**Lockout Multi-Boxes** 



Slip-Over Cone Sign



Fire Warden Arm Band Station



LOTO Station DMT

Lockout

Loc

LOTO Station 1000mm H x 1800mm W

# X-GUARD - A COMPLETELY NEW WAY OF THINKING FOR MACHINE GUARDING



X-Guard is a completely new range of machine guard that complies with the Machinery Directive's demands on permanent guards (2006/42/EC). Our machine guards are built around a standard design with regard to panels, posts, accessories and colour. This makes it easier for you to complement existing guards if required. We design traditional machine guards with 90° right angles plus Contour, a machine guard with round corners.

X-Guard machine guards are available in mesh panel sections or sheet plate and plastic sections. We supply a large selection of doors, locks and accessories offering a complete machine guard solution tailored to your needs. We listen to our customers' needs to enable us to develop the range as new projects arise.





Trapped Key Interlocks offer a wide range of Safety Access & Control Systems



X-Key for X-Guard



Combine X-Tray with X-Guard to get maximum flexibility for the minimum amount of material, with no special tools required

# CONTROL DEVICES - TRAPPED KEY INTERLOCK SWITCHES

The manufacturing environment today relies on heavily automated processes and machinery. Ensuring personnel safety whilst delivering productivity is vital to every manufacturing facility and therefore safeguarding operators from hazards as well as guaranteeing that processes have optimum efficiency is a constant challenge for operating companies.







#### mGard Key Interlocks

mGard is the premier range of robust modular trapped key products. Trapped key technology offers mechanical solutions to safeguarding dangerous machines and hazardous processes.


#### Gard



#### tGard Integrated Control & Safety

tGard is the new compact metal bodied innovative approach to controlling access to hazardous machinery and equipment and offers a "customised safety solution", as standard.

#### Gard



#### amGard Safety Switches

amGard is the ultimate range of safety gate switches. The robust modular arrangment offers an extensive variety of access solutions that can be tailored to suit an application.



#### + NON CONTACT SWITCH TECHNOLOGY

Non-contact safety switches are ideal for use in applications where precise guidance of guards is difficult. Due to the design they are extremely long-lasting devices that require minimal maintenance. In addition they are resistant to shock and vibrations and offer a high level of prevention against tampering.

For assistance with your application, please contact us at Telephone 01 4659010 or email sales@rfe.ie

# **RFID Safety interlock**



## Gard Introducing ATOM our NEW RFID Safety Interlock

#### What is ATOM?

ATOM is a compact and ultra-robust RFID High-Coded Solenoid Interlock that we have added to our ncGard product range.

Suitable for use in applications up to Ple (Cat.4), ATOM provides a discreet, easy-to-install solution with monitored inputs and OSSD outputs.









#### ATOM - High-Coded RFID

**ATOM** has a high-coded RFID technology that provides millions of different coding combinations and is classified as 'high' coding by ISO 14119. The uniquely coded actuator helps to create a tamperproof system that prevents unauthorized access.

ATOM - OSSD Outputs

**ATOM** supports OSSD output (Output Signal Switching Device) with daisy chain connection that enables ease of wiring installation and prevents fault masking powered from the same supply.



# 138.5mm

#### ATOM - High Mechanical Misalignment

The **ATOM** actuator can pivot and self-centre to operate under a high degree of misalignment.

High maximum retention force of up to 8kN.

Pivoting mechanism is particularly well suited to small radius hinged doors and hatches.







## MONITORING DEVICES FOR CONVEYOR SYSTEMS

#### **PULL ROPE EMERGENCY STOP SWITCHES**

To stop conveyors at any location in emergencies in accordance to EN 620.

#### **Description**

- Enclosures in aluminium, plastic or cast iron
- · Uni-and bidirectional installation of pull rope
- ATEX WII 2D-II 3D
- Enhanced temperature range to 40°C ( 40°F)
- Two-wire-fieldbus connection



#### **ACCESSORIES FOR STOP SWITCHES**

Required for assembling a pull rope system for Emergency Stop Switches

#### **Description**

- Pull rope of 3 and 5mm diameter with red PVC Coating
- Tension springs, turnbuckles and rope clamps
- · Rope support eyebolts and accessories
- · Corrosion-resistant materials available



#### **BELT MISALIGNMENT SWITCHES**

Protect equipment by shutting down the conveyor when the belt mistracks

#### **Description**

- enclosures in aluminium, plastic or cast iron
- pre-warning; switch off; latching / catch mechanism
- ATEX 🖾 II 2D-II 3D
- enhanced temperature range to 40°C ( 40°F)
- two-wire-fieldbus connection







ON REQUEST.

# MONITORING DEVICES FOR CONVEYOR SYSTEMS

#### **ROBUST LIMIT SWITCHES**

For position monitoring

#### **Description**

- · Enclosures in aluminium, plastic or cast iron
- · Various actuating levers, rods, trollers
- ATEX 🖾 II 2D-II 3D



#### **Speed Monitors**

For monitoring the speed and rotation of conveyors

#### **Description**

- Pulse generators
- Low-speed-detection, direction of rotation
- Belt driven speed monitors
- ATEX 🖾 II 2D-II 3D



#### **Misalignment Switches for Bucket Elevators**

Contact free monitoring of bucket travel

#### **Description**

- For aluminium, mild steel and stainless steel
- Switching distance up to 70mm



#### **Belt Monitoring**

For detection of belt breakage

#### **Description**

- · Separable switches
- Installation material



PRICES AVAILABLE ON REQUEST.

# **PESD's (Permanent Electrical Safety Devices)**

#### **PESDS: (PERMANENT ELECTRICAL SAFETY DEVICES)**

GracePorts® are a foundational tool many facilities use across the globe to keep voltage away from people. GracePorts are fully customizable communication ports that allow workers to access control panels safely and conveniently through closed doors.

The Voltage Test Station (VTS) takes the guesswork out of verifying electrical energy and enhances your work place safety and productivity.

- The Voltage Test Station (VTS) is a Permanent
- Electrical Safety Device that allows workers to quickly and safely validate zero electrical energy from outside the electrical enclosure.
- The VTS combines a voltage indicator and test points to confidently verify zero electrical energy.
- Provides a safer and more productive method of performing LOTO, while exceeding NFPA 70E and meeting the OSHA energy isolation principle.
- Lockable housings add an additional layer of protection by allowing authorized personnel to safely access the VTS.





#### The PPE You Don't Wear/MAXIMIZE SAFETY MINIMIZE RISK!

Mount your SafeSide® PESDs exactly how and where you want with our accessories including door-mount kits and labels.

## PESD's (Permanent Electrical Safety Devices)

# VOLTAGE INDICATOR WITH SOLID-ON LEDS OR FLASHING LEDS

SafeSide® thru-door voltage indicators provide electrical safety information while the panel doors are safely closed. This "one-size-fits-all" solution detects 3-phase AC or DC voltage from 40-750VAC/30-1000VDC. The encapsulated construction and redundant circuit design means rugged reliability. SafeSide® products are available with flashing LEDs (R-3W) and non-flashing LEDs (R-3W-SR).

#### Safer Lock-Out Tag-Out (LOTO)

Keeping personnel away from live voltage is foundational to electrical safety. Electrical safety demands a precise answer to the question 'Is voltage present?'. Thru-door voltage indicators provide visibility of voltage from outside the enclosure without exposing personnel to voltage.

#### More Productivity in Mechanical LOTO

Workers performing mechanical LOTO must isolate electrical energy. An externally-mounted voltage detector provides a means to check voltage inside an electrical panel. Without a voltage indicator, a mechanic performing mechanical LOTO would be required to work in tandem with an electrician using a voltmeter to physically verify voltage inside an electrical panel. In this case, the electrician is exposed to voltage. With thru-door voltage detectors, the mechanic can verify zero electrical energy without any exposure to voltage.

#### Reduced Voltage Exposure and Arc Flash Risk

Voltage is the common denominator in an electrical accident or an arc flash; no voltage means no accident, no arc flash. While performing electrical LOTO with a thru-door voltage detector installed, the electrician can pre-check the internal voltage state without opening the enclosure. Next, the electrician should replicate a zero voltage reading with his voltmeter as per NFPA 70e 120.1(5). This low-cost, redundant voltage-verification task reduces arc flash risk and increases electrical safety for workers.

# VOLTAGE INDICATOR WITH SOLID-ON LEDS OR FLASHING LEDS



#### **FEATURES:**

- Redundant Circuitry / Long Life LED's
- 40-750VAC / 30-1000VDC / 35-600VAC 1Ø Potted
- Construction with 6' Leads
- Phase Insensitive
- 30mm Pushbutton or Pilot Hole
- High Surge Immunity
- UL Listed, Type 4X, 12, 13

#### **APPLICATIONS:**

- Circuit Breaker Disconnects -No Visible Blades
- High Energy Panels (NFPA 70E Category 3 or 4
- Frequently Accessed Panels
- Mechanical LOTO: Indicating Zero Energy
- Panels with Multiple Power Sources





Three Phase 40-750VAC/30-1000VDC UL-Listed Voltage Indicator for Type 4X/12/13 for 30mm Mounting



# **PESD's (Permanent Electrical Safety Devices)**

# INTRODUCING FLEX-MOUNT VOLTAGE INDICATOR

Flex-Mount voltage indicator is a Permanent Electrical Safety Device (PESD) that conveniently mounts onto any electrical equipment. This 3-phase voltage indicator uses redundant, longlife LEDs (flashing or non-flashing options available) to provide a visual representation of energy presence with the flexibility of being mounted anywhere.....

#### (R-3MT Kit)

Safe-Test Point (R-3MT with Dust Cover + Label) A Permanent Electrical Safety Device (PESD) that allows workers a safer way to verify presence or absence of voltage from outside the electrical cabinet.







Adding PESD'S reduces the risk of Arc Flash

## **BURNIE & LES MAKE LOTO SAFER WITH PESD's**

### Burnie & Les







After so many **Arc Flash Incidents** with our clumsy pal Burnie, Les made it his life goal to find a better and safer method of performing Lockout/Tagout (LOTO) procedures, routine maintenance, and troubleshooting.

The result was the Voltage Test Station (VTS), this Permanent Electrical Safety Device (PESD) provides a visual representation of energy using the voltage indicator's LED lights combined with the ability to measure voltage presence or absence via the test points. Both components are conveniently placed within a UL rated protective housing.

Unfortunately common as it is, Burnie is the type of guy who is not bothered by Personal Protective Equipment (PPE), despite repeated lectures from Les to ALWAYS use the recommended PPE based on their facility's electrical safety procedure.


It's one thing to use warning labels to keep people away from voltage, but the ability to keep voltage away from people is truly a testament to **safety by design.** 

# Maximize Safety to Minimize Risk!


A General Guide to Energy Isolation and 'LOTO' is now available.


To request your copy please make contact with us.

Thank you



# NOTES







# LOCKOUT / TAGOUT SYSTEMS CATALOGUE 2019









# **Life Critical Safety Products**



**RFE** 

Unit 19 Oak Road Business Park, Western Industrial Estate, Dublin 12.

For more information please contact a member of our sales team at sales@rfe.ie or call us at 01 4659010

website: www.rfe.ie